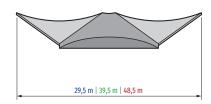


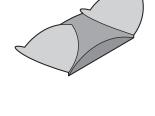


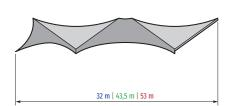
Covered area 243 m<sup>2</sup> | 492 m<sup>2</sup> | 740 m<sup>2</sup>

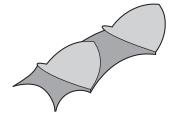


OPEN - CLOSED ARCHES

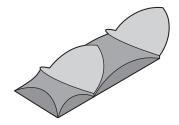
Covered area 268 m<sup>2</sup> | 532 m<sup>2</sup> | 798 m<sup>2</sup>





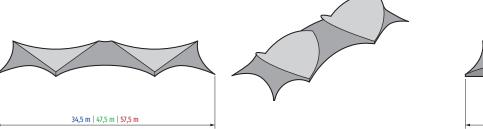


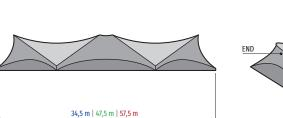
32 m | 43,5 m | 53 m

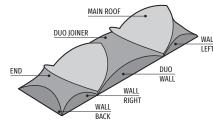


CLOSED ON ONE SIDE – OPEN ARCHES
Covered area 261 m² | 537 m² | 807 m²

CLOSED ON ONE SIDE – CLOSED ARCHES
Covered area 308 m<sup>2</sup> | 627 m<sup>2</sup> | 935 m<sup>2</sup>







CLOSED - OPEN ARCHES

Covered area 279 m<sup>2</sup> | 582 m<sup>2</sup> | 874 m<sup>2</sup>

CLOSED - CLOSED ARCHES

Covered area 348 m² | 722 m² | 1072 m²







